Eligibility Listing

Providers can access the Eligibility listing by logging in to the Availity Web Portal.

Panel Listing

Providers can access their panel listing by logging in to the Amerigroup provider self-service website or the Availity Web Portal.

From the Amerigroup provider self-service website

To access your panel listing from providers.amerigroup.com:

Click Login and enter your Availity ID and Password

Select the Member Information tab on the left-hand navigation

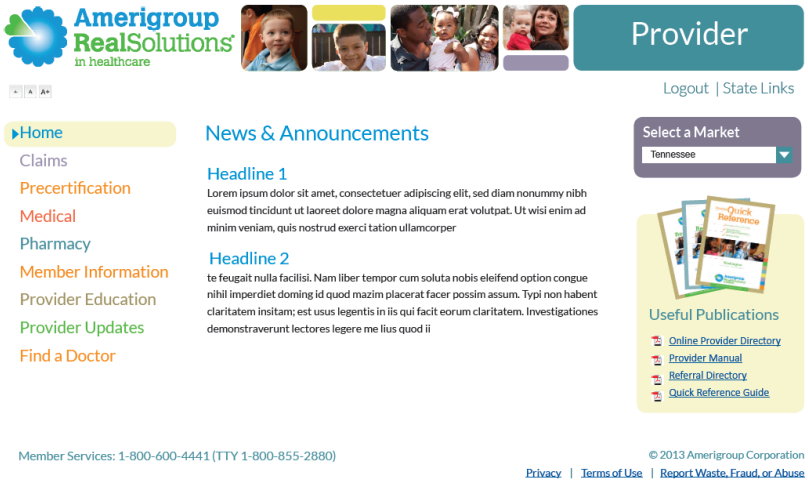

From the Availity website

To access your panel listing from www.Availity.com:

Click Log in and enter your Availity ID and Password

Select your state from the drop-down list in the top tool bar

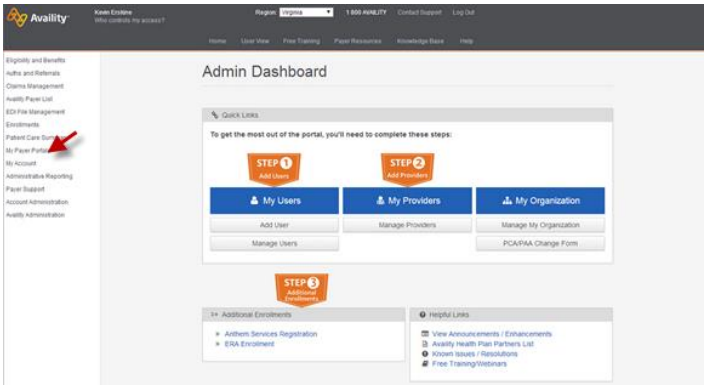

Select Amerigroup Provider Self-Service from the My Payer Portals in the left-hand navigation of either the Account Administrator or normal user screen

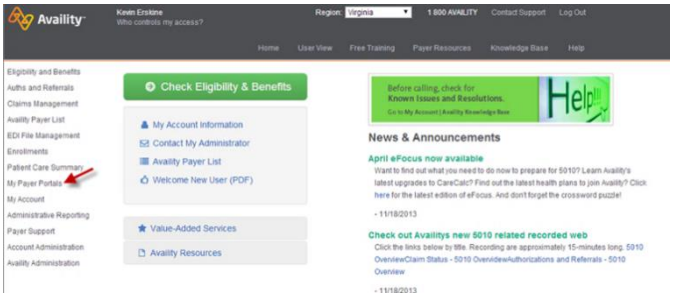

Select the Member Information tab from the left-hand navigation of the Amerigroup provider self-service website

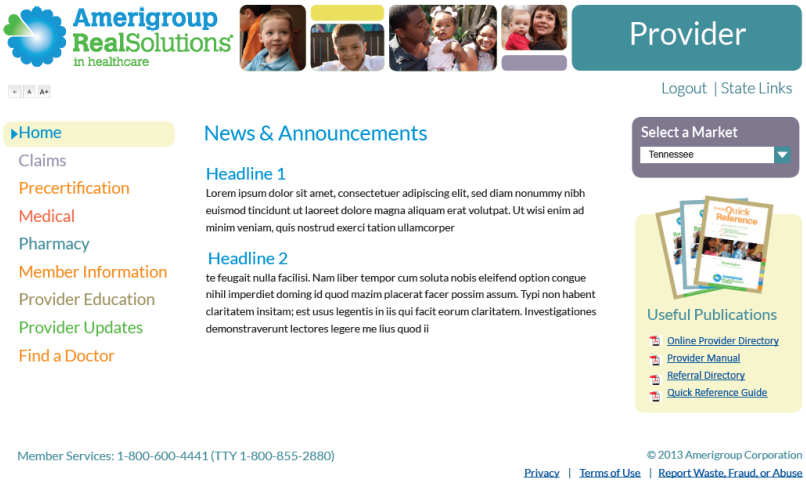

1. Under Member Information, click **PCP Member Listing**

2. Select the tab you want for your search: **Provider** or **Group/IPA**.

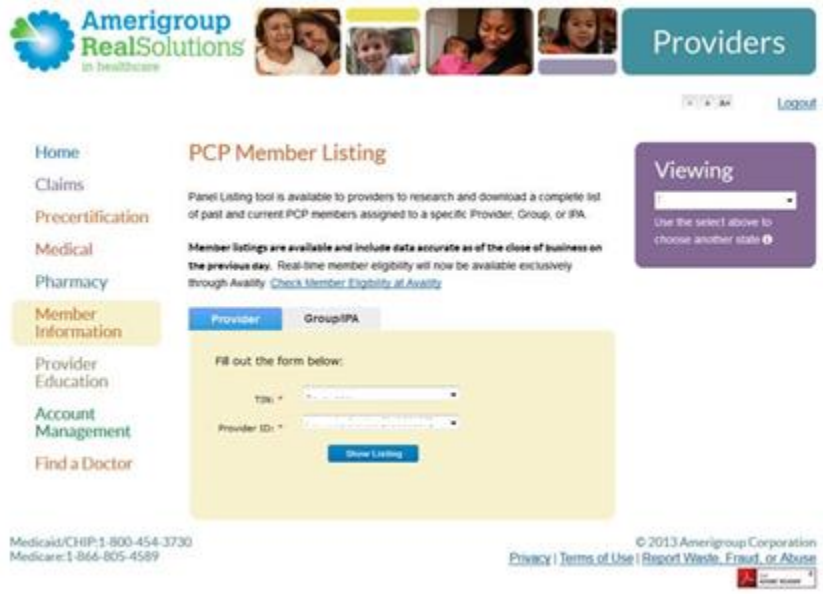

3. Use the drop-down menus to fill in the fields. If there is an asterisk (*), it is a required field for the search.

4. Click **Show Listing**.

Download Your Panel List

Click **Download Results**, located above your panel list on the screen.

Click **Save** to finish saving the document to your computer.

1. **OPTIONAL**: Rename the file if you wish.
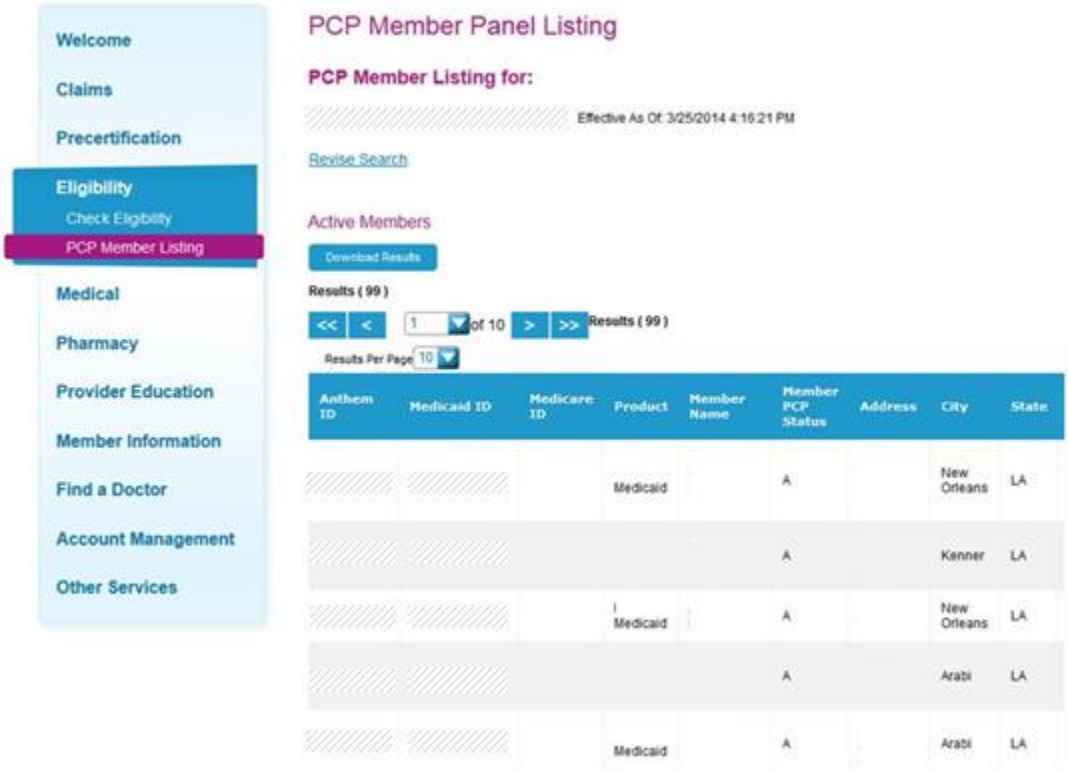
2. **OPTIONAL**: Change the file type, if necessary.